



FEATURES & BENEFITS

- Specially crafted gray glass on stainless steel for a luxurious look and finish
- Designed for flexibility—standard or flush installation into kitchen cabinets
- $\mathsf{SoftClose}^{\texttt{B}}$ door ensures ultra smooth closing of the oven door
- 1 Full Access $^{\ensuremath{\mathbb{R}}}$ telescopic rack
- Fast 2-hour self clean mode
- Fast preheat (around 7 minutes)



GENERAL PROPERTIES

Heating Modes

(13) Bake, Broil, Roast, Convection Bake, Convection Broil, Convection Roast, Proof, Warm, Pizza, True Convection, Dehydrate, Speed Convection, Slow Roast

Convection, Slow Roast	
Sabbath	Yes
Cleaning Type	Self Clean / Easy Clean
Telescopic Rack(s)	1
Illumination Type	Halogen
Interior Lights	2
Home Connect (Wi-Fi Enabled)	Yes
OVEN PERFORMANCE	
Bake Element	2,400 W
Broil Element	3,800 W
Convection Element	2,000 W
TECHNICAL DETAILS	
Watts	6,400 W
Circuit Breaker	30 A
Volts	240 / 208 V
Frequency	60 Hz
Plug Type	Fixed Connection, No Plug
Conduit	60" 4-Wire
Energy Source	Electric
DIMENSIONS & WEIGHT	
Overall Appliance Dimensions (HxWxD)	29" x 29 3/4 " x 24 1/2 "
Trim Overlaps (Top – Sides – Bottom)	3/8 " to 2" - 9 /16" - 0"
Required Cutout Size (HxWxD) – Standard	27"-28 5/8 " x 28 1/2 " x 23 1/2 "
Required Cutout Size (HxWxD) – Flush	29 1/8" x 30" x 24 1/2"
Oven Cavity Size	4.5 cu. ft.
Overall Oven Interior Dimensions (HxWxD)	17 3/4 " × 24" × 17 7/8 "
Usable Oven Interior Dimensions (HxWxD)	13 1/2 " × 21 5/8 " × 16 1/4 "
Net Weight	174 lbs
ACCESSORIES (INCLUDED)	
1 Telescopic and 2 Standard Oven Racks, Meat Probe, Broil Pan	
WARRANTY	

Limited Warranty Parts and Labor

ACCESSORIES (OPTIONAL)

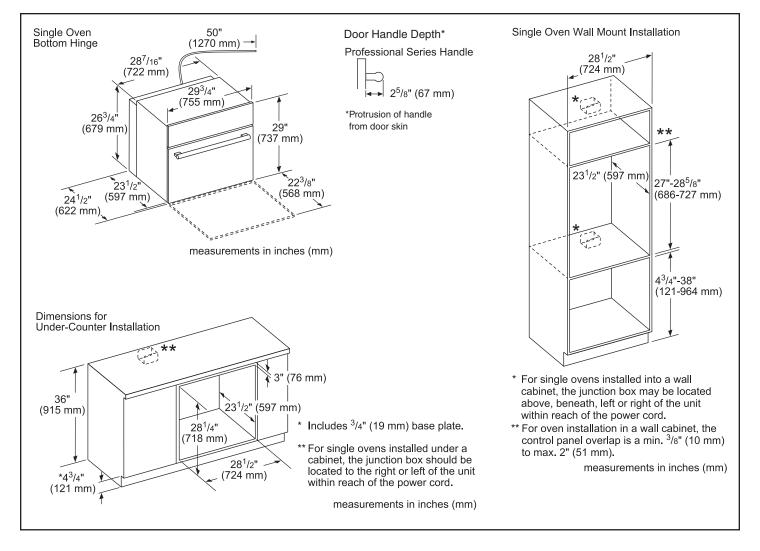


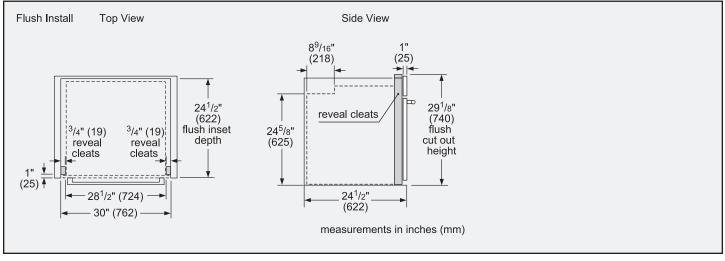
SDCLNRCK30 30-Inch Oven Self-clean Standard Rack

2 Year

Thermador

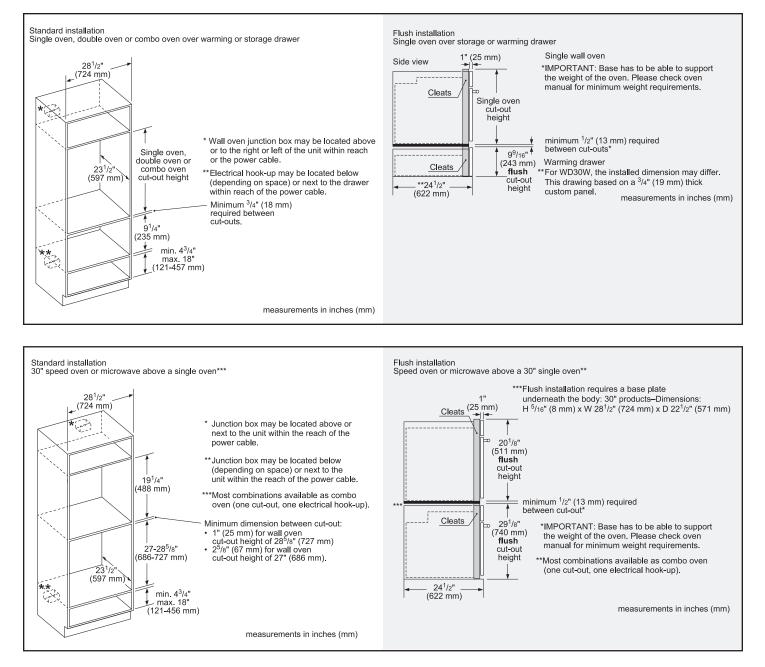
INSTALLATION DETAILS





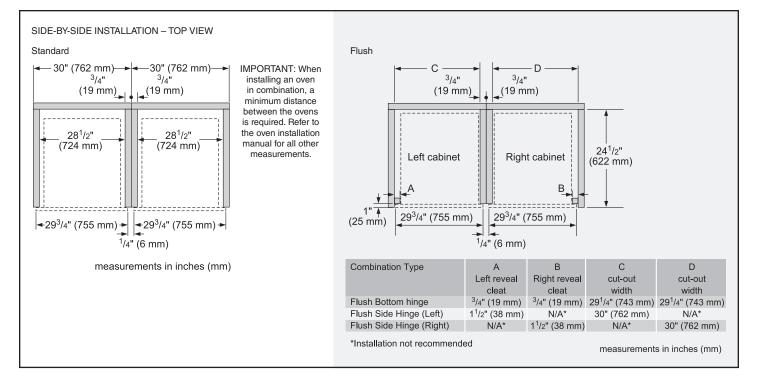


INSTALLATION DETAILS





INSTALLATION DETAILS



These warranties give you specific legal rights and you may have other rights that vary from state to state. Full warranty and limited warranty from date of installation. For complete warranty details, refer to your Use & Care manual, or ask your dealer.

Specifications are for planning purposes only. Refer to installation instructions and consult your countertop supplier prior to making counter opening. Consult with a heating and ventilation engineer for your specific ventilation requirements. For the most detailed information, refer to installation instructions accompanying product or write to Thermador indicating the model number. Specifications are correct at time of printing. Thermador reserves the right to change product specifications or design without notice. Some models are certified for use in Canada. Thermador is not responsible for products that are transported from the U.S. for use in Canada.

1 800 735 4328 | USA THERMADOR.COM | CANADA THERMADOR.CA | ©2020 BSH HOME APPLIANCES CORPORATION. ALL RIGHTS RESERVED.