T36IB100SP 36-INCH BUILT-IN BOTTOM FREEZER REFRIGERATOR, 2 DRAWER



FREEDOM® COLLECTION, PANEL-READY







Also Available In:

T36BB110SS – Pre-Assembled with Masterpiece® Handles T36BB120SS – Pre-Assembled with Professional Handles

FEATURES & BENEFITS

- ThermaFresh® Pro drawers optimize temperature and humidity, preserving fresh foods longer than traditional drawers
- Intuitively customize settings with the redesigned full-color touchscreen control panel. Wi-Fi connectivity enables additional control settings with the Home Connect® app.
- Flex drawer can be utilized as an additional refrigerator or freezer space for maximum versatility
- Elevated ice maker produces signature Diamond Ice, and an internal water dispenser provides convenience
- See what's inside without opening the door with cameras located in the refrigerator compartment

TEMPERATURE RANGES		
Refrigerator	33°F (1°C) to 43°F (6°C)	
SuperCool	34°F (1°C) for Approximately 6 Hours	
Energy Saving (Economy) Mode	Refrigerator: 43°F (6°C Vitafresh: 37°F (3°C)	
Freezer	-7°F (-22°C) to 6°F (-14°C)	
SuperFreeze®	-15°F (-26°C) for Approximately 8 Hours	
Flex Drawer	0°F (-18°C) to 39°F (4°C)	
Preset Drawer Temperatures	Freezer, Soft Freeze, Refrigerator, Beverages, Meat/Fish, Deli/Cheese, Cake	

GENERAL PROPERTIES	
Home Connect™ (Wi-Fi Enabled)	Yes
Flex Drawer	Yes
Carbon Air Filter	Yes
Ethylene Filters	2
Lighting	Top and Sidewall LED Theater Lighting
Dual Compressors / Evaporators	Yes
SoftClose® Drawers	Yes
Adjustable Shelves – Refrigerator	4
Shelf Material	Glass w/Metal Profile
ThermaFresh® Temperature & Humidity Managed Drawers	2
Non-slip Mats	7
Standard Door Bins – Refrigerator	2
Gallon Door Bins – Refrigerator	1
Defrost Process – Freezer	Automatic
Freezer Drawers	1
Internal Water Dispenser with Water Filter	Yes
SoftClose Door	Yes
Ice Maker with Diamond Ice System	Yes
Door Open Alarms	Yes
Full Extension Drawers @ 115° Door Opening Angle	Yes
Full Extension Drawers @ 90° Door Opening Angle	Yes
	Sabbath, Economy,
Special Modes	Vacation, Theater
Special Modes CAPACITY	
CAPACITY	Vacation, Theater
CAPACITY Total Capacity (cu. ft.) Refrigerator / Freezer Capacity (cu. ft.)	Vacation, Theater 19.0 cu. ft.
CAPACITY Total Capacity (cu. ft.)	Vacation, Theater 19.0 cu. ft.
CAPACITY Total Capacity (cu. ft.) Refrigerator / Freezer Capacity (cu. ft.) TECHNICAL DETAILS	19.0 cu. ft. 12.8 / 6.2 cu. ft. 15 A / 110-120 V /
CAPACITY Total Capacity (cu. ft.) Refrigerator / Freezer Capacity (cu. ft.) TECHNICAL DETAILS Current (A) / Volts (V) / Frequency (Hz)	19.0 cu. ft. 12.8 / 6.2 cu. ft. 15 A / 110-120 V / 60 Hz
CAPACITY Total Capacity (cu. ft.) Refrigerator / Freezer Capacity (cu. ft.) TECHNICAL DETAILS Current (A) / Volts (V) / Frequency (Hz) Power Cord Length (in.) Plug Type	19.0 cu. ft. 12.8 / 6.2 cu. ft. 15 A / 110-120 V / 60 Hz
CAPACITY Total Capacity (cu. ft.) Refrigerator / Freezer Capacity (cu. ft.) TECHNICAL DETAILS Current (A) / Volts (V) / Frequency (Hz) Power Cord Length (in.) Plug Type DIMENSIONS & WEIGHT	19.0 cu. ft. 12.8 / 6.2 cu. ft. 15 A / 110-120 V / 60 Hz
CAPACITY Total Capacity (cu. ft.) Refrigerator / Freezer Capacity (cu. ft.) TECHNICAL DETAILS Current (A) / Volts (V) / Frequency (Hz) Power Cord Length (in.)	Vacation, Theater 19.0 cu. ft. 12.8 / 6.2 cu. ft. 15 A / 110-120 V / 60 Hz 118 120V-3 Prong 83 9/16" x 35 3/16" x
CAPACITY Total Capacity (cu. ft.) Refrigerator / Freezer Capacity (cu. ft.) TECHNICAL DETAILS Current (A) / Volts (V) / Frequency (Hz) Power Cord Length (in.) Plug Type DIMENSIONS & WEIGHT Appliance Dimensions (H x W x D) (in.)	19.0 cu. ft. 12.8 / 6.2 cu. ft. 15 A / 110-120 V / 60 Hz 118 120V-3 Prong 83 9/16" x 35 3/16" x 24"
CAPACITY Total Capacity (cu. ft.) Refrigerator / Freezer Capacity (cu. ft.) TECHNICAL DETAILS Current (A) / Volts (V) / Frequency (Hz) Power Cord Length (in.) Plug Type DIMENSIONS & WEIGHT Appliance Dimensions (H x W x D) (in.) Flush Install Cutout Size (H x W x D) (in.)	19.0 cu. ft. 12.8 / 6.2 cu. ft. 15 A / 110-120 V / 60 Hz 118 120V-3 Prong 83 9/16" x 35 3/16" x 24" 84" x 36" x 25"
CAPACITY Total Capacity (cu. ft.) Refrigerator / Freezer Capacity (cu. ft.) TECHNICAL DETAILS Current (A) / Volts (V) / Frequency (Hz) Power Cord Length (in.) Plug Type DIMENSIONS & WEIGHT Appliance Dimensions (H x W x D) (in.) Flush Install Cutout Size (H x W x D) (in.) Net / Gross Weight (lbs.)	19.0 cu. ft. 12.8 / 6.2 cu. ft. 15 A / 110-120 V / 60 Hz 118 120V-3 Prong 83 9/16" x 35 3/16" x 24" 84" x 36" x 25"

Page 1 of 3 9 / 23

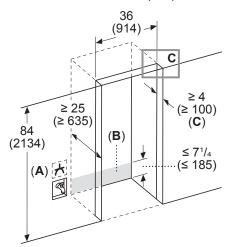
T36IB100SP 36-INCH BUILT-IN BOTTOM FREEZER REFRIGERATOR, 2 DRAWER

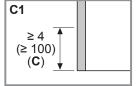


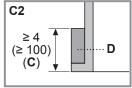
FREEDOM® COLLECTION, PANEL-READY

FLUSH INSTALL CUTOUT DIMENSIONS

Measurements in inches (mm)







A: Socket

B: Area for water and electric line routing

C: Furniture return

C1: Frameless cabinet

C2: Framed cabinet

D: Filler

PLANNING NOTES

Depth: The refrigerator is fully flush integrated when installed in a 25" (635mm) deep cabinets with a typical panel thickness of 3/4" (19mm). Recess depth depends on kitchen design and panel thickness.

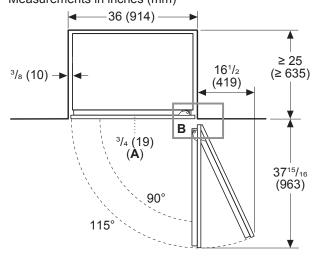
Electrical Supply: The electrical supply outlet (A) is recommended to be located in an adjacent cabinet for safety and serviceability. If it is not possible due to the construction to connect the appliance to a power outlet next to it (A), connect the appliance to a power outlet behind the appliance (B). This alternative position of the power outlet is permissible only if you can switch off the outlet with a circuit breaker in the fuse box.

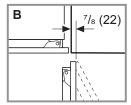
Water Supply: The water supply is recommended to be located in an adjacent cabinet or other area that can be accessed after the appliance is installed.

Furniture Return: The case interior will be partially visible when the refrigerator door is opened (C). Top and side returns should be finished to match the exterior furniture at a minimum depth of 4" (102 mm). Ensure that the side walls of the cutout (C) are completely flush to a depth of at least 4" (102 mm).

FLUSH INSTALL TOP VIEW CLEARANCES

Measurements in inches (mm)





A: Panel

PLANNING NOTES

Door Panels & Handles: Clearance dimensions are based on a door panel (A) thickness of 3/4" (19mm). Additional clearances must be added for handles and door panels thicker than 3/4" (19mm).

Clearance Requirements: The required clearances for the maximum door opening angle of 115° should be followed. The minimum required clearance to fully access all compartments is 90° door opening (B).

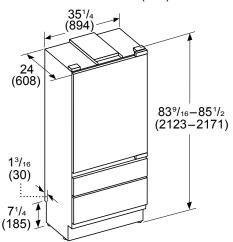
T361B100SP

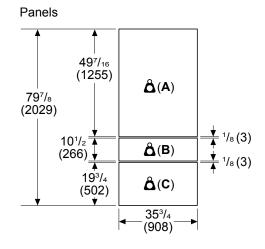
36-INCH BUILT-IN BOTTOM FREEZER REFRIGERATOR, 2 DRAWER

FREEDOM® COLLECTION, PANEL-READY

PRODUCT AND PANEL DIMENSIONS

Measurements in inches (mm)





- A: Max. weight 103 lbs (47 kg) per panel
- **B:** Max. weight 121 lbs (55 kg) per panel
- **C:** Max. weight 66 lbs (30 kg) per panel

PLANNING NOTES

Adjustable Height: The appliance height is adjustable. Recommended height for a standard 84" niche is 83 7/8". The minimum height with leveling legs fully retracted is 83 9/16". The maximum height with leveling legs fully extended is 85 1/2".

Rear Appliance Recess: The recessed area at the base can be used for routing water and electric supply lines to the appliance.

ACCESSORIES (OPTIONAL)



REPLFLTR55 (PART NO. 11032531)

UltraClarityPro® Water Filter



ACLETHST10 (PART NO. 17006999)

Ethylene Filter Starter Kit



ACLETHRF10



HEATRKIT20

Freedom Heater Kit



MS3600IB10

36" Masterpiece Handle Kit





(PART NO. 17007000)

Ethylene Filter Refill



Combination kit for use when installing an additional column refrigerator side-by-side, such as a wine column paired with a bottom freezer refrigerator or two bottom freezer refrigerators installed side-by-side.



PR3600IB10

36" Professional Handle Kit

TFL36IB100

36" Stainless Steel Panel Set

WARRANTY		
Limited, Entire Appliance, Parts and Labor on Any Part of the Refrigerator that Fails Because of a Manufacturing Defect	2 Year	
Limited Warranty for Sealed Refrigeration System*; Parts and Labor	3rd to 6th Year	
Limited Warranty for Sealed Refrigeration System*; Parts Only	7th to 12th Year	
Limited Warranty for Stainless Steel Rust-Through	Lifetime	

^{*}Sealed refrigeration system includes compressor, evaporator, condenser, dryer / strainer and connection tubing

These warranties give you specific legal rights and you may have other rights that vary from state to state. Limited warranty from date of delivery. For complete warranty details, refer to your Use & Care manual, or ask your dealer.

Specifications are for planning purposes only. Refer to installation instructions and consult your countertop supplier prior to making counter opening. Consult with a heating and ventilation engineer for your specific ventilation requirements. For the most detailed information, refer to installation instructions accompanying product or write to Thermador indicating the model number. Specifications are correct at time of printing. Thermador reserves the right to change product specifications or design without notice. Some models are certified for use in Canada Thermador is not responsible for products that are transported from the U.S. for use in Canada

1800 735 4328 | USA THERMADOR.COM | CANADA THERMADOR.CA | ©2023 BSH HOME APPLIANCES CORPORATION. ALL RIGHTS RESERVED.