

LET THERE BE**DESIGN.**

FEATURES


- Premium 304 Grade Stainless Steel
- Solid Mount Construction
- Concealed Installation Hardware
- Solid End Cap provided for side opposite to the door for a seamless look





No Rosette

Medium Rosette



Single Door Handle with Knob shown with a medium Rosette

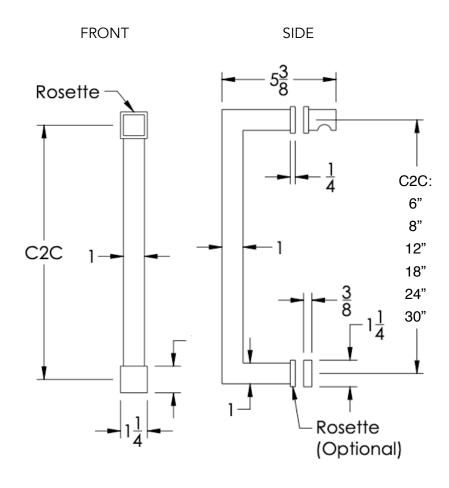
COLLECTION UNIVERSAL A

SINGLE DOOR HANDLE WITH KNOB

Model		Product	Finishes Available
UNI-SDKNA <u>X</u>	<u>X-XX</u> Single D	oor Handle With Knob	Multiple finishes available. Over 23 finishes to choose from.
finishes	Polished (-P)	Antique Copper (-ACOP)	Polished Gold (-PGLD)
	Brushed (-B)	Polished Brass (-PBRS)	Brushed Copper (-BCOP)
	Brushed Gold (-BGLD)	Matte White (-WHT)	Brushed Rose Gold (-BRGD)
	Matte Black (-BLK)	Brushed Modern Bronze (-BMBRZ)	Brushed Black (-BRBLK)
	Oil Rubbed Bronze (-ORB)	Glossy White (-GWHT)	Polished Black (-PBLK)
	Brushed Brass (-BBRS)	Polished Rose Gold (-PRGD)	Antique Nickel (-ANKL)
	Brushed Bronze (-BBRZ)	Unlacquered Brass (-UBRS)	Black Nickel (-NKBL)
	Antique Brass (-ABRS)	Polished Nickel (-PNKL)	




C2C	No Rosette	Medium Rosette
6"	UNI-SDKNA6-NR	UNI-SDKNA6-MR
8"	UNI-SDKNA8-NR	UNI-SDKNA8-MR
12"	UNI-SDKNA12-NR	UNI-SDKNA12-MR
18"	UNI-SDKNA18-NR	UNI-SDKNA18-MR
24"	UNI-SDKNA24-NR	UNI-SDKNA24-MR
30"	UNI-SDKNA30-NR	UNI-SDKNA30-MR



Installation Notes: Center to center hole drilling dimension are same as mentioned in column. <u>Diameter of glass hole for installation is 1/2".</u>

Standard hardware supplied can accommodate glass thicknesses 1/4" to 1/2". Please contact us for custom hardware in case glass thickness exceeds 1/2".



Dimensions in inches

NOTE: Dimensions subject to change without notice.