


### Model **9118**

## SLAB Countertop 2"



Model Shown: 9118-61-CTR-H0

61" Countertop with Integrated Basin Centered on Deck, No Faucet Drilling

- SOLID SURFACE COUNTERTOP WITH INTEGRATED BASIN
- ENTIRELY CASTED IN ONE-PIECE OF SOLID SURFACE OPAQUE POLYMER RESIN
- INTEGRAL BASIN 17" X 14" X 4" DEPTH IS CENTERED ON DECK STANDARD
- INTEGRATED OVERFLOW WASTE OUTLET
- MATERIAL OF CONSTRUCTION IS FLAME SPREAD AND SMOKE DEVELOPED RATED "CLASS A" PER THE FOLLOWING STANDARDS:

ASTM E84-10 UL723 ANSI/NFPA No. 255 UBC No. 8-1

MATERIAL ALSO COMPLIES WITH CANADIAN REQUIREMENTS CAN/ULC-S102 FOR FLAME SPREAD AND SMOKE DEVELOPED.

• MATERIAL OF CONSTRUCTIONS PHYSICAL PROPRIETIES IN COMPLIANCE WITH:

CSA B45.5/IAPMO Z124 ANSI/ICPA SS-1

ANDINGLA 33-1	
DESCRIPTION	MODEL/OPTION #
<b>A ORIENTATION</b> - Required Selection	INIT.
☐ <b>25" SLAB Countertop</b> 25" Length x 22" Width x 2" Height	9118-25
☐ 31" SLAB Countertop 31" Length x 22" Width x 2" Height	9118-31
☐ <b>37" SLAB Countertop</b> 37" Length x 22" Width x 2" Height	9118-37
☐ 49" SLAB Countertop 49" Length x 22" Width x 2" Height	9118-49
☐ 61" SLAB Countertop 61" Length x 22" Width x 2" Height	9118-61
☐ <b>72" SLAB Countertop</b> 72" Length x 22" Width x 2" Height	9118-72

**B SOLID SURFACE COLOR** - Required Selection INIT. **Corterra® Solid Surface Color** Color: (Refer to https://www.neo-metro.com/luxury-solid-surface for available colors **C BASIN SELECTION** - Required Selection ☐ Square Basin -BBSO 14" L x 14" W x 4" H Basin (356 x 356 x 102 mm) ☐ Oval Basin -BBOV ( · ) 14" L x 17" W Basin (356 x 432 mm) ☐ Round Basin -BBRD • Ø16" Basin (Ø 406 mm) □ Ramp Basin -BBRA 14" L x 17" W Basin (356 x 432 mm) □ Rectangular Basin -3676 **33" x 14**" Basin (-DBL Not Available) (838 x 356 x 102 mm) Overflow Waste is Built-in Specify Plate Finish: ☐ Satin (Standard) ☐ Hiah Polish BACK OF DECK BACK OF DECK Please indicate location of basin. -CTR -LH Left Offset Centered BACK OF DECK 🛄 -RH -DBL Right Offset Double Basin (49" or Greater) **D** FAUCET CONFIG. - Optional Selection ■ No Faucet Hole - H0 For wall mounted faucet ☐ Single Hole - H1 ø1-5/16" Centered Hole ☐ 6" Centerset -H36 (152 mm) 8" □ 8" Centerset -H38 (203 mm) Customer is required to submit Faucet Spec Sheet to confirm compatibility with Neo-Metro's faucet drilling. Member of Recyclable

Latest product information **www.neo-metro.com** 

Tech Sheet: **759118** Page **1 of 2** Last Revised: **09/25/19** 

NEO-METRO



### Model **9118**

# **SLAB Countertop 2"**

**PRODUCT Specification . . .** The Slab Countertop is a one-piece, solid surface Deck with an integral Basin.

**The unit is casted** in a solid surface, opaque, polymer resin solid surface material. The durable Deck is resistant to cracking and has excellent thermal shock performance.

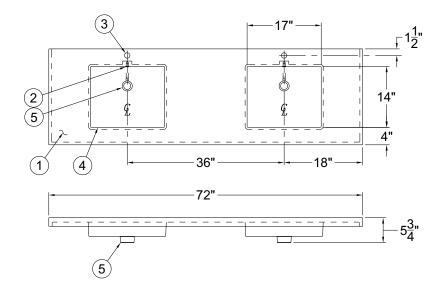
**The Integral Basin**, 14" x 17" x 4" depth (356 x 432 x 102 mm), can be placed on either left (-LH) or right (-RH) side of a 34" (864 mm) Counter space. Left or right is in the orientation of the user facing the Deck. A dual (-DBL) configuration feature two Basins. The Drains will be configured 30" (762 mm) apart.

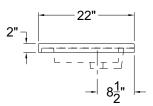
**Standard 1-5/16" Drain hole** is provided to accommodate any drain assembly with overflow (drain and P-trap not included).

**An Overflow Waste Channel** is also integrated in the casted Basin(s), draining into the Drain assembly. A Satin Finish stainless steel Cover is provided. High Polish Cover may also be specified.

**Faucets are not supplied** but 1-5/16" (33.3 mm) holes can be drilled in a pre-configured single-hole (-H1), 6-inch (152 mm) centerset (-H36), 8-inch (203 mm) centerset (-H38) and a No Hole option (-H0), typically for wall mounted Faucets. Neo-Metro requires customers to submit specification sheet of Faucet to confirm compatibility. Custom Faucet configurations may be specified by submitting a completed and signed Faucet Drilling Worksheet. Neo-Metro stainless steel commercial faucets are available and sold separately.

Neo-Metro assumes no responsibility for use of void or suspended data. All dimensions are nominal and subject to manufacturer change without notice.





- 1 MODIFIED COUNTER LAV FOR CABINET, BY OTHERS
- (2) -OF OVERFLOW
- (3) Ø1-5/16" HOLE FOR FAUCET BY OTHERS
- 4) INTEGRAL BASIN, 14" X 18" X 5"
- (5) WASTE OPENING INTENDED FOR 1-1/4" NOMINAL OUTLET PROVIDED FOR WASTE ASSEMBLY

#### APPROVAL FOR MANUFACTURE

COMPANY:	
PROJECT NAME:	
SIGNEE'S NAME WRITTEN CLEARLY:	
DATE	
Authorized Signature:	

▲ WARNING: Cancer and Reproductive Harm - www.P65Warnings.ca.gov

Tech Sheet: **759118** Page **2 of 2** Last Revised: **09/25/19** 

NEO-METRO