


Model **9100**

Micro Slab



Model 9100-WM-H1L Micro Slab Deck Configured with Left Hand Faucet Hole

- WALL MOUNTED SOLID SURFACE DECK WITH INTEGRATED BASIN
- OPTIONAL 1-1/4" FAUCET HOLE IN A LEFT OR RIGHT CONFIGURATION FOR CHIC APPEAL AND SPACE-SAVING DESIGN
- 10-5/8" X 7-1/8" X 4" DEEP INTEGRAL BASIN IS CENTERED ON DECK
- OPTIONAL INTEGRATED OVERFLOW WASTE OUTLET
- | SEAMLESS AND LINEAR BASIN WITH NO EMBELLISHMENTS, NO STEEL, AND NO VISIBLE SUPPORTS
- MATERIAL OF CONSTRUCTION IS FLAME SPREAD AND SMOKE DEVELOPED RATED "CLASS A" PER THE FOLLOWING STANDARDS:

ASTM E84-10 UL723 ANSI/NFPA No. 255 UBC No. 8-1

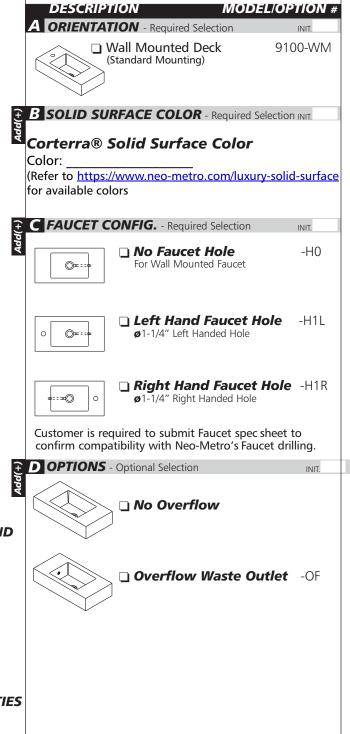
MATERIAL ALSO COMPLIES WITH CANADIAN REQUIREMENTS CAN/ULC-S102 FOR FLAME SPREAD AND SMOKE DEVELOPED.

 MATERIAL OF CONSTRUCTIONS PHYSICAL PROPRIETIES IN COMPLIANCE WITH:

> CSA B45.5/IAPMO Z124 ANSI/ICPA SS-1









Tech Sheet: **TS9100** Page **1 of 3** Last Revised: **09/25/19**



Model **9100**

Micro Slab



DESCRIPTION

MODEL/OPTION #

E 1/2" TRANSLUCENT RESIN or **SOLID SURFACE TOP** - Optional Selection

INIT.



Color:

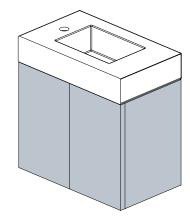
(Refer to https://www.neo-metro.com/luxury-solid-surface for available colors

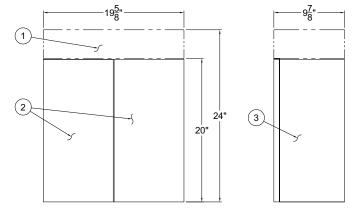
Resin Top Color

Cloud Nine Resin (white)	-RDC01
Stealth Fog Resin (black)	-RDC02
Yokan Resin (amber)	-RDC03
Oceana Resin (aqua)	-RDC04
Skye Resin (blue)	-RDC05
Cranjuice Resin (red)	-RDC06
Wineberry Resin (purple)	-RDC07
Green Tea Resin (dark green)	-RDC08
Green Apple Resin (green)	-RDC09
Blueberry Resin (turquoise)	-RDC11
Tangerine Dream (orange)	-RDC12
Custom Color Resin	-RDC00

F CABINET - Optional Selection Corterra® Solid Surface Color

Blanco (white)	-CAB-RDC10
Grey Goose (grey)	-CAB-RDC14
Anise (black)	-CAB-RDC16
Gilded Bronze	-CAB-RDC17
Parchment	-CAB-RDC18
Cotton Tail	-CAB-RDC19
Meteorite	-CAB-RDC20
Moonstone Metallic	-CAB-RDC21
Café Con Leche	-CAB-RDC22





- #9100 Slab With 10-5/8" x 7-1/8" x 4" Deep Integral Basin Shown For Reference
- 3/4" Solid Surface Doors
- 1/2" Solid Surface Side Panels

NEO-METRO

Tech Sheet: **759100** Page **2 of 3** Last Revised: **09/25/19**



Model **9100**

Micro Slab

Counter is constructed of Corterra® solid surface polymer resin. Fixture includes integral Overflow.

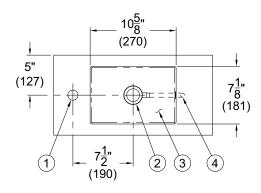
The Integral Basin is 10-5/8" x 7-1/8" x 4" deep (270 x 181 x 102 mm).

Standard 1-1/4" Drain Hole is provided to accommodate any Drain assembly with Overflow (Drain and P-Trap not included).

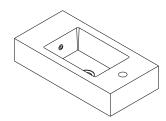
Optional Overflow Waste Channel is also integrated in the casted basin, draining into the drain assembly.

Mounting Brackets are included and fabricated of 12 gage galvanized or galvannealed steel with rear anchoring slots. Adequate wall backing is required. Hardware to be provided by others.

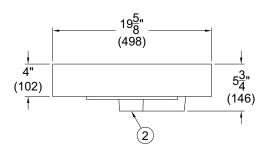
Faucets are not supplied but 1-1/4" (31.75 mm) hole is drilled in a pre-configured left or right handed single-hole (-H1L or -H1R) and a No Hole option (-H0), typically for wall mounted Faucets. Neo-Metro requires customers to submit specification sheet of Faucet to confirm compatibility.

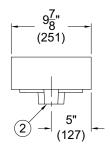


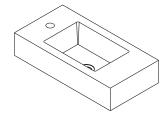
- (1) Ø1-1/4" HOLE FOR FAUCET BY OTHERS
- (2) DRAIN HOLE FOR 1-1/4" NOMINAL O.D. WASTE OUTLET, BY OTHERS
- (3) 10-5/8" x 7-1/8" x 4" INTEGRAL BASIN
- (4) OPTIONAL -OF OVERFLOW



Model 9100-WM-H1R
Micro Slab Deck Configured with
Right Hand Faucet Hole







Model 9100-WM-H1L Micro Slab Deck Configured with Left Hand Faucet Hole

All dimensions are subject to manufacturer's tolerance of plus or minus ½" nominal and subject to change without notice. assumes no responsibility for use of void or superseded data. Neo-Metro, City of Industry, CA, Member of Morris Group International. Please visit www.neo-metro.com for most current specifications.

APPROVAL FOR MANUFACTURE

COMPANY:	
Project Name:	
Signee's Name Written Clearly:	
DATE:	
Authorized Signature:	

▲ WARNING: Cancer and Reproductive Harm - www.P65Warnings.ca.gov

NEO-METRO