

Model **8930**

Metropolis Basin

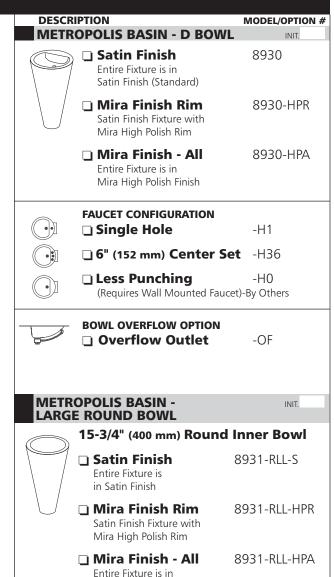


U.S. Design Patent 433743

Model Shown Above:

Model 8930 (D Shaped Bowl) shown with -H36 Faucet Configuration Model 8931-RLL (Large Round Bowl) -H0 Faucet Configuration only Model 8931-RLS (Small Round Bowl) shown with -H1 Faucet Configuration

- ONE PIECE CONICAL PEDESTAL WASH BASIN
- Heavy 16-Gage Stainless Steel Construction
- Three Finishes Available
 - Satin Finish (entire unit)
 - Mira Finish Rim (Satin Finish Fixture/Mira Rim)
 - Mira High Polish Finish All (entire unit)
- Three Bowl Options Available
 - D-Shaped Bowl
 - -RLL Large Round Bowl (15-3/4" Diameter)
 - - RLS Small Round Bowl (11-1/2" Diameter)
- Concealed Access Panel



Mira High Polish Finish

FAUCET CONFIGURATION(No punching available;

BOWL OVERFLOW OPTION

Overflow Outlet

Requires wall mounted faucet-By Others
This is the only option for this Metropolis Basin.)

Stainless Steel is Recyclable





-OF

Tech Sheet: **TS8930** Page **1 of 3** Last Revised: **08/30/18**



Model **8930**

Metropolis Basin



8931-RLS

U.S. Design Patent 433743



DESCRIPTION

MODEL/OPTION #

METROPOLIS BASIN -SMALL ROUND BOWL

INIT.



Satin Finish

8931-RLS-S

Entire Fixture is in Satin Finish

☐ Mira Finish Rim

8931-RLS-HPR

Satin Finish Fixture with Mira High Polish Rim

☐ Mira Finish - All

8931-RLS-HPA

Entire Fixture is in Mira High Polish Finish

F/

FAUCET CONFIGURATION

☐ Single Hole

-H1

☐ Less Punching

-H0

(Requires Wall Mounted Faucet)-By Others

11-1/2" (292 mm) Round Inner Bowl



BOWL OVERFLOW OPTION

□ Overflow Outlet

-OF

APPROVAL FOR MANUFACTURE

COMPANY:	
PROJECT NAME:	
SIGNEE'S NAME WRITTEN CLEARLY:	

AUTHORIZED SIGNATURE:

▲ WARNING: Cancer and Reproductive Harm - www.P65Warnings.ca.gov

NEO-METRO

15125 Proctor Ave. • City of Industry, CA 91746 USA TF 800.591.9050 • PH 626.855.4854 • FX 626.937.4725 Neo-Metro is Member of Acorn Engineering's Family of Companies

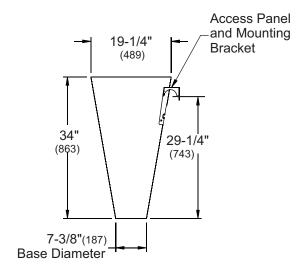
Tech Sheet: **TS8930** Page **2 of 3** Last Revised: **08/30/18**

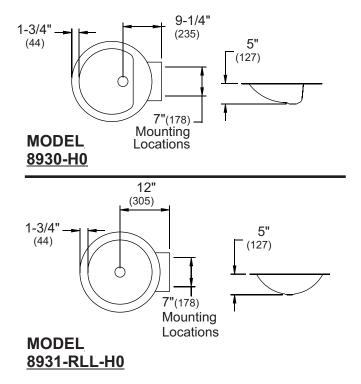


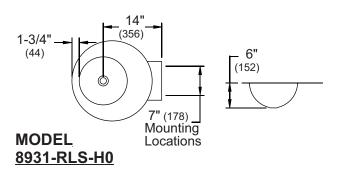
Metropolis Basin

PRODUCT Specification . . . Neo-Metro's patented (U.S. Design Patent 433743) conical shaped pedestal basin shall be manufactured entirely of 16-gage, type 304 stainless steel, with seam welded construction. Basin shall have a 1-1/2" (38mm) diameter drain opening for standard drain fitting. Basin shall be available with a 'D' shaped bowl (8930), a large 15-3/4" (400mm) round bowl (8931-RLL) or a small 11-1/2" (290mm) round bowl (8931-RLS). The fixture is available completely in a Satin Finish (-S), Satin Finish with a Mira (high polish) rim (-HPR), or completely in Mira Finish (-HPA). Customer must also specify faucet mounting preference.

PLUMBING Specification . . . Basin shall be wall mounted and supported on floor. Concealed rear panel provides access to drain and P-trap (p-trap by others). 'D' Basin (8930) and 11-1/2" Round Basin (8931-RLS) can be factory punched with single hole or 6" (152 mm) center set (customer must specify at time of ordering). Holes punched for faucets are 1-5/16" (33 mm) diameter. The basin can be manufactured with an overflow outlet.







Neo-Metro assumes no responsibility for use of void or suspended data. All dimensions are nominal and subject to manufacturer change without notice.

INSTALLATION INSTRUCTIONS ARE AVAILABLE

Tech Sheet: **TS8930** Page **3 of 3** Last Revised: **08/30/18**