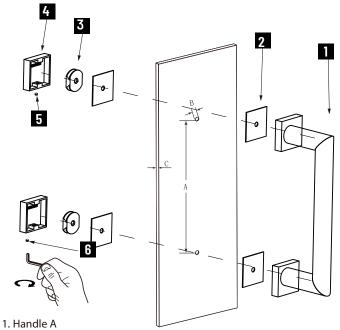
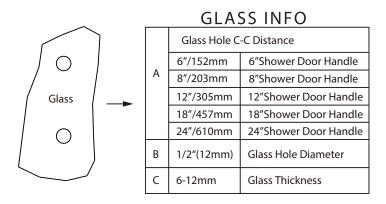
KARTNERS

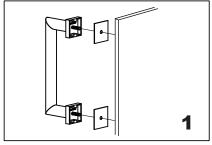
MADRID COLLECTION SINGLE SHOWER DOOR HANDLE

2627506/7508/7512/7518/7524

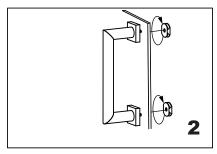


- 2. Clear Gasket x 4
- 3. Fixing Bracket x 2
- 4.End Cap x 2
- 5. Set Screw M5 x 2
- 6. Allen Key 2.5mm x 1

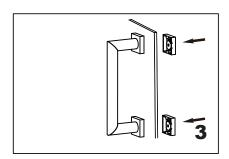




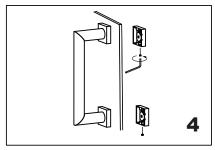
Install the handle A (bolt) through the glass holes, make sure the rubber gaskets are between handle&glass.



Screw in the fixing brackets into the handle bolts.



Add the end caps on the fixing brackets, make sure the set screws holes in the bottom.



Fix the set screws on the end caps, tighten it to avoid loose from fixing brackets.