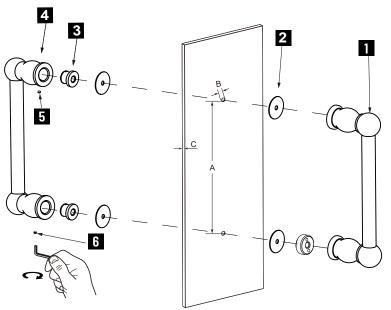
KARTNERS

BATHROOM ACCESSORIES

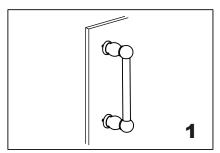
FLORENCE COLLECTION

DOUBLE SHOWER DOOR HANDLE 3227808/7812/7818/7824

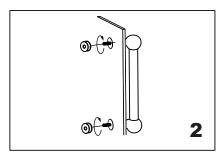


- 1.Handle A
- 2.Clear Gasket x 4
- 3. Fixing Bracket x 2
- 4.Handle B
- 5.Set Screw M5 x 2
- 6.Allen Key 2.5mm x 1

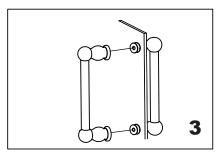
GLASS INFO Glass Hole C-C Distance 6"/152mm 6"Shower Door Handle 8"/203mm 8"Shower Door Handle Glass 12"/305mm 12"Shower Door Handle 18"/457mm 18"Shower Door Handle 24"Shower Door Handle 24"/610mm 1/2"(12mm) Glass Hole Diameter 6-12mm Glass Thickness



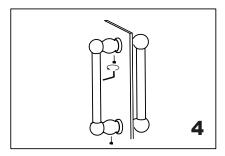
Install the handle A (bolt) through the glass holes,make sure the rubber gaskets are between handle&glass.



Screw in the fixing brackets into the handle bolts.



Add the handle B end caps on the fixing brackets, make sure the set screws holes in the bottom.



Fix the set screws on the end caps, tighten it to avoid loose from fixing brackets.