
16" H20 Back to Back Shower Door Pull wth Finials Model #:H20-BB-16-





FEATURES:

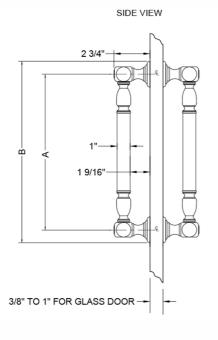
- Can be mounted vertically or horizontally
- Can be used as a towel bar when mounted horizontally
- Not to be used as a grab bar
- All brass construction, full polished & plated
- Includes rubber gaskets for glass door installation
- Custom sizes available- Contact JACLO for pricing & availability

AVAILABLE FINISHES:

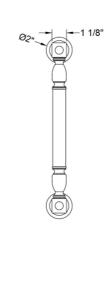
Polished Chrome (PCH)	Satin Chrome (SC)	
Satin Nickel (SN)	Pewter (PEW)	
Polished Nickel (PN)	Antique Brass (AB)	
Oil-Rubbed Bronze (ORB)	Polished Brass (PB)	
Vintage Bronze (VB)	Satin Brass (SB)	
Satin Gold (SG)	Polished Gold (PG)	
Bombay Gold (BG)	Jewelers Gold (JG)	
White (WH)	Sedona Beige (SDB)	
Unlacquered Brass (ULB)	Satin Cooper (SCU)	

Bronze Umber (BU) Caramel Bronze (CB) Antique Copper (ACU) Polished Copper (PCU) Matte Black (MBK) Black Nickel (BKN) Europa Bronze (EB) Tristan Brass (TB)

SPECIFICATION DRAWING:



FRONT VIEW



BRASS LUXURY BACK TO BACK DOOR PULL				
PART. #	DESCRIPTION	А	В	
H20-BB-8	8" CENTER TO CENTER	8"	10"	
H20-BB-12	12" CENTER TO CENTER	12"	14"	
H20-BB-16	16" CENTER TO CENTER	16"	18"	
H20-BB-18	18" CENTER TO CENTER	18"	20"	
H20-BB-24	24" CENTER TO CENTER	24"	26"	
H20-BB-32	32" CENTER TO CENTER	32"	34"	
NOTE: H20-BB 6" CENTER TO CENTER				
AVAILABLE				