MAJESTIC II SERIES/UM09FD 36" DUAL FUEL RANGE





A synthesis of beauty and functionality, the Majestic II series provides a premier cooking experience. As the centerpiece of your kitchen, it boasts handcrafted details such as rounded lines, custom finishes, ergonomic design, and innovative technology, inspired by the professional cooking world.

Fuel Type.....**Dual Fuel** Gas Type_____Liquid Propane or Natural Gas

OVEN COLORS



TRIM*







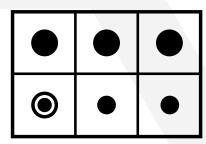


*Trim colors are available for every range color.



FEATURES

Cooktop Cooktop surface..... _____Deep Recessed Number of Burners/Elements......6 Gas Heat Configuration.....Sealed Burners Burner/ Element Fuel......Gas Grate Type......Cast Iron Cooktop Control Type.....Knobs Cooktop Control Location Front Burner Output No. 1_____20,000 BTU/ Dual Burner Burner Output No. 2......6,100 BTU/ Small Burner Burner Output No. 3.......6,100 BTU/ Small Burner Burner Output No. 4......10,500 BTU/ Large Burner Burner Output No. 5 _____10,500 BTU/ Large Burner



Oven

Oven	
Oven Fuel	Electric
	Triple-Layer Glass Door
Oven Type	Convection
Oven Cleaning Type	Self-Clean Mode
Oven Control Type	Display
Oven Control Place	
Oven Light(s)	2
Oven Light Type	
No. of Rack Holders	5
Rack Placement Type	Plain
Soft Close Door	Yes
Display	TFT Touchscreen
Broiler	Electric
Child Safety Lock	Yes
Timer	Yes
Built-in Thermostat	
Internal Thermometer	Yes

INCLUDED

Range Hood	No
Power Cord	Yes
Grate	Yes
Griddle	Yes
Legs	.4
Backsplash	1
Conversion Kit	Yes

Oven Racks 2
Oven Trays1
Rotisserie1
Gas Regulator1
Manual Yes

POWER

Voltage	220 v
Amperage	30 amps
Hertz	60 (Hz)
Power Cord Length	45 11/16" / 116 cm
VoltageAmperagePower Cord LengthPower Cord Type	Hard wire

RECOMMENDED ACCESSORIES

Toe Kick	APZ90140*
Wok Ring	A09234
Steam Cook	er Basins G00202

MISCELLANEOUS

Warranty Length	. 2 years
Warranty Type	Limited
Actual Weight	390 lbs / 176 kg
	Stainless Steel

RANGE Range Width 35 13/16" / 91 cm Range Height without legs 35 13/16" / 87 cm Range Min. Height with legs 34 4/16" / 87 cm Range Max Height with legs 34 4/16" / 67 cm Range Depth 26 6/16" / 67 cm Backsplash Width 35 13/16" / 91 cm Backsplash Height 2 6/16" / 6 cm Backsplash Depth 9/16" / 1.5 cm Oven Handle Length 28 15/16" / 7.5 cm Oven Handle Depth over Range 2 3/16" / 5.5 cm Power from bottom 11 7/16" / 29 cm Power from right side 8 4/16" / 21 cm Gas connector from bottom 4 12/16" / 12 cm Gas connector from right side 7 14/16" / 20 cm

OVEN

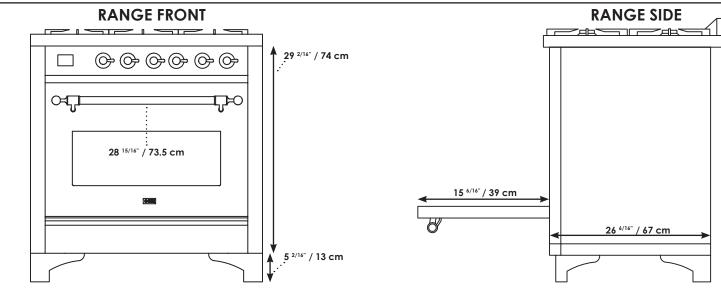
Oven Capacity	3.5 cu. ft.
Oven Depth with Door Open 90°	
Oven Interior Width (Actual)	
Oven Interior Heigth (Actual)	
Oven Interior Depth (Actual)	
Oven Interior Width (Usable)	23 4/16" / 59 cm
Oven Interior Height (Usable)	14 3/16" / 36 cm
Oven Interior Depth (Usable)	16 ^{2/16"} / 41 cm
Height between Rack Plates	
Height between lowest and highest rack	7 14/16" / 20 cm

STORAGE

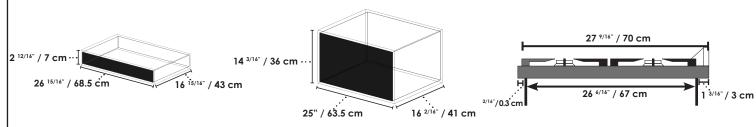
Type	Warming
Width	26 15/16" / 68.5 cm
Height	2 ^{12/16} " / 7 cm
Depth	16 15/16" / 43 cm

LEGS

	LLO3
Plinth	Range Leg Type
4	Range Leg Number
No	Adjustable Range Legs
	Levelable Range Legs
5 ^{2/16} " / 13 cm	Range Leg Min. Heigth
5 ^{2/16} " / 13 cm	Range Leg Max. Heigth
	Space Between Leg and Range (Side)
1 15/16" / 5 cm	Space Between Leg and Range (Front)
	Space Between Leg and Range (Back)

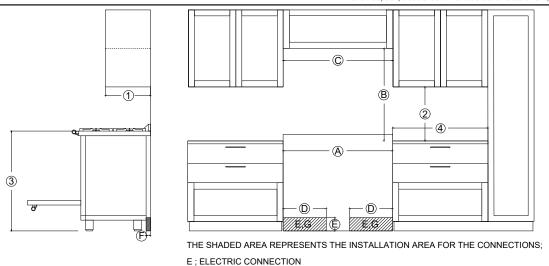


Main Oven Capacity: 3.5 cu. ft.*



*Usable space differs from Actual space due to the rack placements and rotisserie.

*Oven Capacity's cubic feet is manufacturer's measurement prior to installation of broiler, oven racks, and convection fan.



	DIMENSIONS	DESCRIPTION
1	13" (330 mm)	Maximum depth of top cabinet
2	18" (547 mm)	Minimum distance to bottom edge of top cabinet
3	35 ½"-37" (901-940 mm)	Distance from the floor to cooktop surface
4	12"	Minimum distance from cooktop surface
Α	35 ^{13/16"} (91 cm)	Width of cabinet opening
В	30"(762mm)	Minimum distance between the top of the cooking area and bot- tom of an unprotected combustible surface
С	35 13/16" (91 cm)	Width of the hood area
D	Approx. 10 ^{13/16} " (274mm)	Maximum connection with right and left
Е	Approx. 4 ½" (115mm)	Maximum connection height
F	Approx. 2 ^{13/16} " (72mm)	Maximum connection depth

PHONE:718.249.1215 FAX:718.249.1216

SALES@SUPERIORMKTG.COM

G: GAS

SUPERIORMKTG.COM