



MW 420 620

Stainless steel

Built-in microwave drawer

MW 420

- Built-in microwave drawer, perfect for kitchen islands, under counter and wall applications
- Can be installed perfectly flush in any standard depth cabinetry
- Handleless microwave drawer
 One touch to open and close
- Sensor cooking mode for easy cooking
- 950 W microwave power
- Net volume 1.2 cu.ft.

Oven interior dimensions: W 17 ⁵/₁₆" × H 7 ¹/₆" × D 16 ⁹/₁₆" Appliance dimensions: W 23 ⁷/₆" × H 16 ⁵/₁₆"× D 23 ⁹/₆"

Cooking modes

10 Cooking modes, including melt, soften, keep warm.

Operation

One touch to open and close the microwave drawer.

Features

Glass touch control panel and an interactive visual display.
Digital display with scrolling text.
Interior capacity accommodates 9" × 13" pans and cups up to 7" in height or 20 oz.

Adjustable cooking time up to 99 minutes and 99 seconds.
Keep warm setting allows food to be kept warm for up to 99 minutes.
Sensor cooking mode controls humidity and automatically adjusts cooking level and cooking time.
Quick defrost program.
Sensor reheat program.
Popcorn sensor cooking.
Kitchen Timer.
Maximum microwave output power 950 W.

Safety

Control panel lock.

Planning notes

The built-in microwave drawer can be installed using a standard or flush (inset) installation (see adjacent drawings).

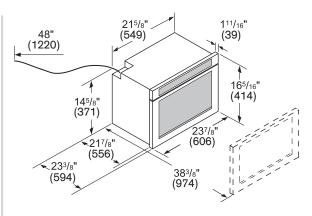
Cabinet base support requirements: 100 pounds.

Microwave drawer can be installed below an oven but requires a clearance of at least 2".

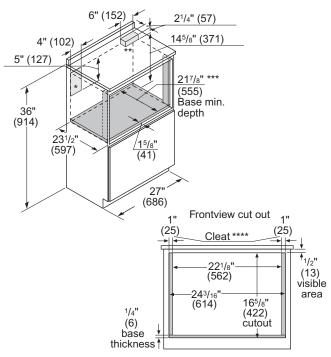
Rating

Total rating: 950 W. Total Amps: 15 A. 120 V / 60 Hz

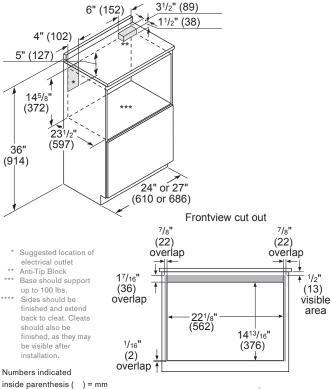
Connecting cable 48" with grounding plug.



Flush installation



Standard installation



www.gaggenau.com/us Revised: August 2022