Sink Phantom Base 32" x 20" – U/M - 5530 900



Sinks

Code: 5530 900



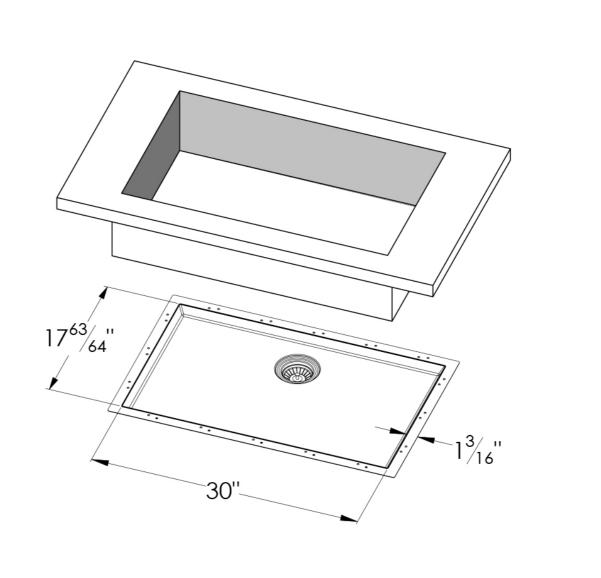
DETAILS

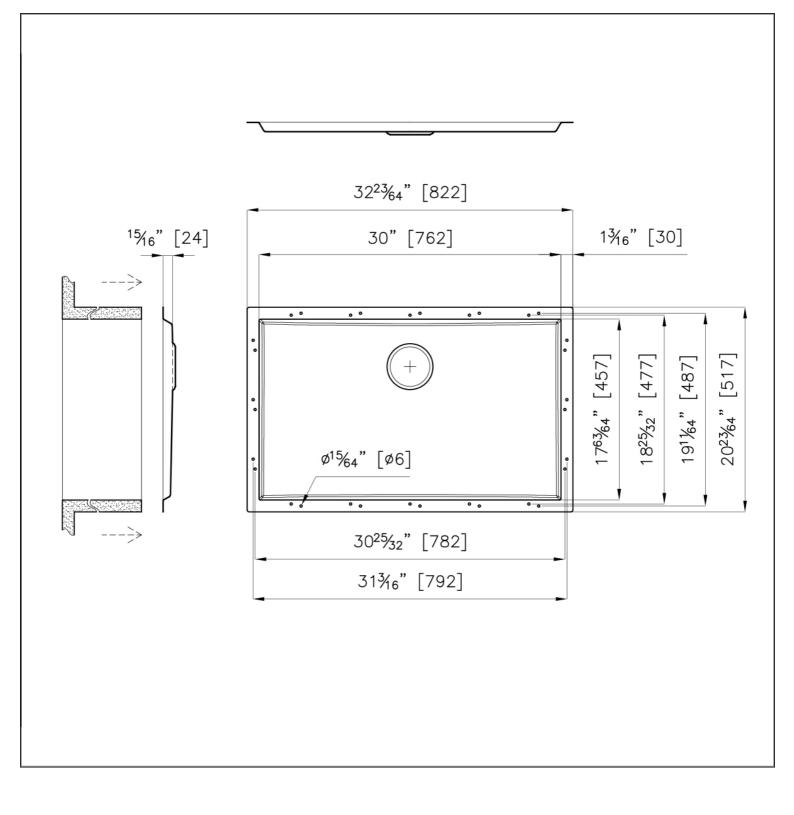
Material	AISI 304 stainless steel
Texture	Foster brushed
Dimensions	32 ^{23/64} " x 20 ^{23/64} "
Standard fittings	Drain Boxed packing
Built-in hole	View technical data sheet
Bowl dimension	30" x 17 ^{63/64} "
Number of bowls	1 bowl
Waste fitting	3,5" drain

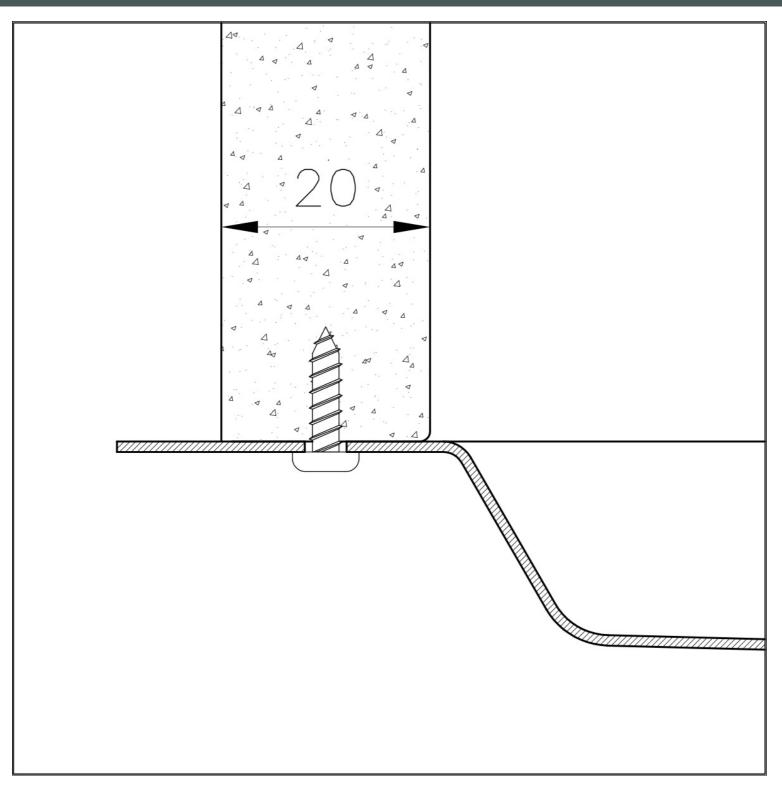
FEATURES

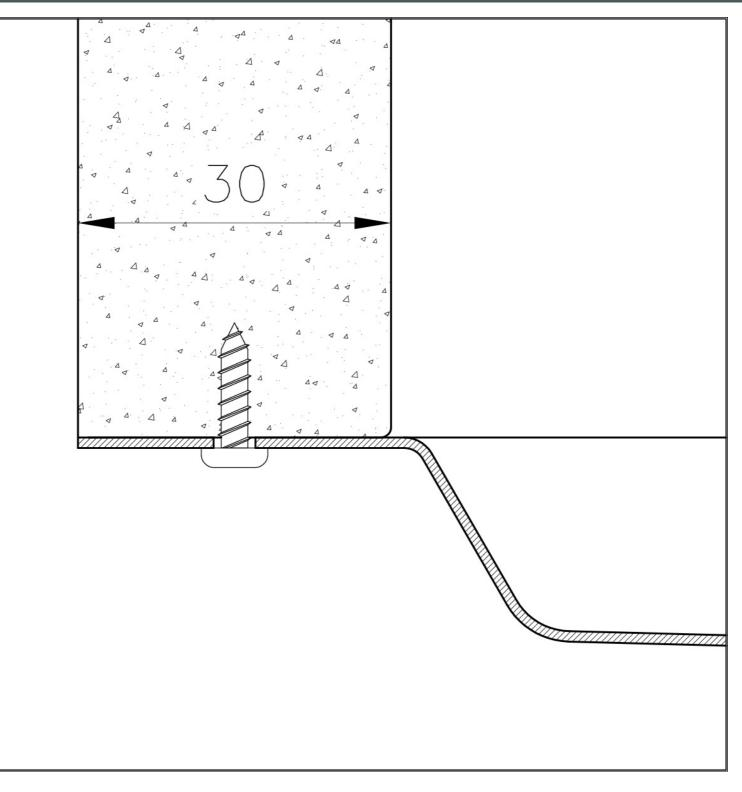
PHANTOM BASE 20-30 mm	The Phantom BASE sink's bottoms are specifically engineered to be coupled with sinks made out of slabs. The perimetric trough makes for a simple and perfect installation. This version of Phantom BASE is meant for slabs of 20mm or 30mm thickness.
PHANTOM BASE WITHOUT WELDING	The steel bottom Phantom BASE solves the problem of water draining of slab sinks, because the slope built into the moulded bottom ensures perfect draining. The radius and sloped profile of Phantom BASE guarantee great practicality and hygiene in everyday cleaning.
High thickness	1.5 mm thick steel. A significant thickness, which guarantees the maximum sturdiness and durability.
Small radius	Bowls with squared shapes with a modern design and an increased capacity, for a minimal aesthetics connected with an extreme practicity.

TECHNICAL DATA









GALLERY



Foster


RECOMMENDED PAIRINGS







Faucet Capri | Polished finish -8467 005 Faucet Salina | Polished Finish -8487 005 Milano Cooktop 4 burners inLine - 7640 900



Milano Induction Cooktop 5 Plate - 7390 945