
DISEGNO SERIES



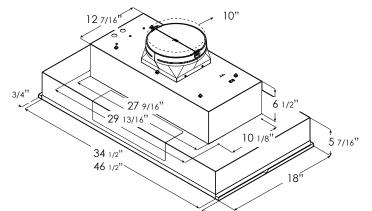


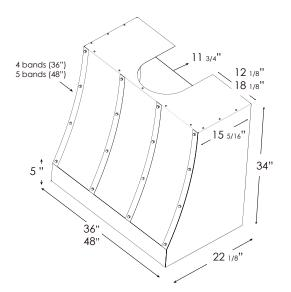
The robust structure and stunning stainless of the Catania hood is a reflection of how the volcanic Mount Etna and Ionian Sea surround the city of Catania, on the Island of Sicily Italy. The piazza shaped design, seamless edges, mirrored stainless front rim and decorative banding & rivets deliver a bold statement and complement even the most glamorous kitchens.

Designed to support those with a passion for food & gournet cooking, Catania comes equipped with 600 or 1200 cfm blowers, soft LED lighting, plus Elica's patented HUSH sound suppression system will keep the conversation going. Available in 36" and 48" widths, and built with Italian craftsmanship and precision equipment that delivers seamless welding that is flawless, and a superior fit & finish that is Noticeable. The patented Easy Mounting system enables the hood to be installed in just 6 easy steps, and ducting out the rear wall is Now Possible.



DECORATIVE MIRROR STAINLESS STEEL FINISH 4 bands for 36" & 5 bands for 48" hood





DISEGNO SERIES



SHELL SPECIFICATIONS

		1	
Width:	36" Unit	48" Unit	
Model: Dimensions:	ECTX36SS 36" W x 22" D x 34"H	ECTX48SS 48" W x 22" D x 34"H	
Blower Type: (sold separately)	Requires purchase of insert hood ETR634SS (600 CFM) or ETR134S1 (1200 CFM)	2634SS (600 CFM) or ETR146SS (1200 CFM)	
Finish:	Stainless Steel + Front Rim - Mirror Stainless steel + Decorative bands & rivets - Mirror Stainless steel 4 for 36" & 5 for 48"		
Installation:	6 easy steps for mounting, compatible with Trento Insert		
KITS:			
Duct Cover extension:	KIT0182785 (36" width x 6" tall) KIT0182786 (36" width x 18" tall)	KIT0182787 (48" width x 6" tall) KIT0182788 (48" width x 18" tall)	

ELICA EASY MOUNTING SYSTEM - Elica's patented Easy Mounting System System enables hood installation to be done in 6 easy steps, without ladders, without the added cost of purchasing a specialized duct transition, and without the added cost of purchasing a duct cover to hide ducting connection points. REAR OUTLET INSTALLATION - The Elica Easy Mounting System makes ducting out through the rear wall behind the hood canopy possible for this style hood.

6 EASY STEPS FOR MOUNTING

1 Drill using installation template.



4 Screw the depth crossbar to the insert hood.



2 Fix support Brackets.



5 Slip connect the Shell to the upper brackets thru the eyelets.



3 Secure the insert hood to the lower support.



6 Screw the Insert hood to the Shell.



DIESGNO SERIES

TRENTO INSERT SPECIFICATIONS



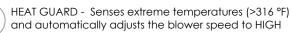


Width:	34"	46" Unit			
Model:	ETR634SS	ETR134S1	ETR146SS		
Dimensions:	34 1/2"W x 18"D x 11 7/8"H	34 1/2"W x 18"D x 11 7/8"H	46 1/2"W x 18"D x 11 7/8"H		
Blower Type(internal):**	600 CFM (4-speed)	1200 CFM (4-speed)	1200 CFM (4-speed)		
Noise (sones):**	7 sones	8.5 sones	8.5 sones		
Finish: Controls: Illumination: Filter Type:	Stainless Steel Fully retractable rotating knobs with blue backlighting 2 LED, 6.5 W, 3000 K, 540 Lumen/Lamp Dishwasher-Safe, Professional Stainless Steel Baffle (2 for 34" & 3 for 46")				
Duct Transition:	10" Round with BackDraft Damper (top only)				
Installation Type:	Ducted Installation Only				
Electrical:	120V - 60 Hz, 490 W	120V - 60 Hz, 913 W	120V - 60 Hz, 926 W		
KITS: External Blower Kit: In-line Blower Kit:	KIT0153054 (1200 CFM, 8" or 10" duct size compatible) KIT0154387 (1200 CFM, 8" or 10" duct size compatible)				
WARRANTY:****	Two (2) Years Parts & In-Home Labor. Earn an additional One (1) Year of Parts & In-Home Labor by registering on elica.com.				

PLUS FEATURES

R

HUSH SYSTEM - An exclusive sound deadening technology that effectively reduces sound levels by over 35%





STAINLESS STEEL BAFFLE FILTERS WITH GREASE COLLECTORS -Designed for high airflow cooking, the "S" shape design traps high volumes of grease



6

PROFESSIONAL PERFORMANCE - Special features and high performances for models with aspiration capacity between 600 and 1200 CFM's

Width	HVI Certified Ratings	High Speed	Working Speed	Duct Size
34"	CFM	860	320	10" (Vertical)
48"	Sones	12.5	2	10" (Vertical)
34"	CFM	500	180	10" (Vertical)
	Sones	9.5	2	10" (Vertical)

* The product images shown are for illustration purposes only and may not be an exact representation of the product.

** Blower performance indicates the performance of the blower by itself. Performance claims are not HVI certified but were established in accordance with HVI Standardized test procedure. For Certified Ratings, please refer to HVI Certified Product Directory. Electric Ratings are declared according to UL.

*** For valid warranty extension, register within 3 months from purchase. For USA & Canada Users Only.